This is a marketing communication. Please refer to the prospectus of the Fund and to the KIID before making any final investment decisions.

Monthly Report 02/28/2022

Allianz US High Yield - AM (H2-SGD) - SGD

Fund for high-yield corporate bonds from the U.S.

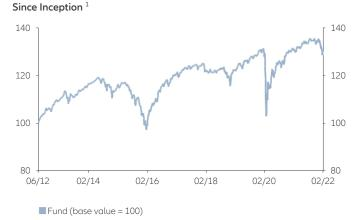
Investment Objective

The fund concentrates on high-yielding corporate bonds of companies that are domiciled in the U.S.A. Up to 20% of the fund's assets may be invested in securities that are denominated in currencies other than the US-dollar. The investment objective is long-term capital appreciation.

Annual Performance (%)¹

	Fund
06/15/2012 - 02/28/2013	9.29
02/28/2013 - 02/28/2014	6.64
02/28/2014 - 02/28/2015	-0.43
02/28/2015 - 02/29/2016	-14.08
02/29/2016 - 02/28/2017	21.42
02/28/2017 - 02/28/2018	0.92
02/28/2018 - 02/28/2019	0.08
02/28/2019 - 02/29/2020	4.59
02/29/2020 - 02/28/2021	2.01
02/28/2021 - 02/28/2022	-0.35

Performance



Performance History (%)¹

	YTD	1M	3M	6M	1Y	3Y	3Y p.a.	5Y	5Y p.a.	S. Inc.	S. Inc. p.a.	2017	2018	2019	2020	2021
Fund	-3.96	-0.93	-2.31	-3.39	-0.35	6.32	2.06	7.39	1.44	30.02	2.74	4.47	-6.34	12.17	0.08	3.78

Past performance does not predict future returns.

Key Information

ISIN / German security no.	LU0761598746 / A1J VPP
Bloomberg Ticker / Reuters Ticker	AUAMH2S LX / ALLIANZGI01
EU SFDR Category ²	Article 6
Management company	Allianz Global Investors GmbH
Investment manager	Allianz Global Investors U.S. LLC
Custodian bank	State Street Bank International GmbH - Luxembourg branch
Launch date	06/15/2012
Net assets	774.95 mn. EUR
Share class volume	97.43 mn. SGD
Financial year end	9/30/
Distribution payout on 02/15/2022	0.031 SGD
Distribution frequency	monthly
Registered for sale in	AE, AT, BH, CH, CL, CZ, DE, DK, FI, FR, GB, HK, IE, LU, MO, NL, NO, PL, SE, SG

Risk/ Return Ratios

	3 Years	5 Years
Sharpe ratio ³	0.14	0.05
Volatility (%) ⁴	8.90	7.50

Fund Manager

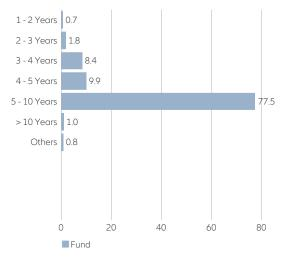
Allianz (II)

Global Investors

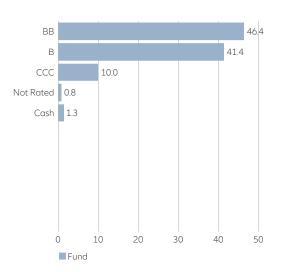
Doug Forsyth (since 08/02/2010)

Portfolio Structure ⁵

Maturity Breakdown (%)



Rating Breakdown - High Yield (%) $^{\rm 6}$



Fee Structure

Front-end load (%) ⁷	currently 3.00 (max. 5.00)
All-in fee in % p.a. ⁷	currently 1.19 (max. 1.39)
TER (%) ⁸	1.23

Top 10 Holdings (%)

ALLIANZ AMERICAN INCOME-W9	2.86
TENET HEALTHCARE CORP 144A FIX 6.125% 01.10.2028	1.71
CAESARS ENTERTAIN INC 144A FIX 8.125% 01.07.2027	1.45
FORD MOTOR COMPANY FIX 9.000% 22.04.2025	1.38
CEQUEL COM HLDG I/CAP CP 144A FIX 7.500% 01.04.2028 US15672WAM64	1.34
FORD MOTOR COMPANY FIX 9.625% 22.04.2030	1.34
CLARIOS GLOBAL LP/US FIN 144A FIX 8.500% 15.05.2027	1.16
BAUSCH HEALTH AMERICAS 144A FIX 8.500% 31.01.2027	1.14
ROYAL CARIBBEAN CRUISES 144A FIX 11.500% 01.06.2025	1.06
DELTA AIR LINES INC FIX 7.375% 15.01.2026	1.06
Total	14.50

Key Figures

Effective Duration (%)	4.10
Average Maturity (years)	6.30
Average nominal return (%)	6.40
Yield to Maturity (%) ⁹	5.70

Opportunities

- + Particular yield potential of high-yielding corporate bonds
- + Capital gains opportunities on declining market yields
- + Currency gains against investor currency possible in unhedged unit classes
- + Broad diversification across individual securities
- + Possible extra returns through single security analysis and active management

Risks

- Bonds suffer price declines on rising interest rates
- High-yielding corporate bonds entail above-average risk of volatility, illiquid markets and capital loss. The fund unit price may be subject to sharply increased volatility.
- Currency losses against investor currency possible in unhedged unit classes
- Limited participation in the potential of individual securities
- No guarantee that single security analysis and active management will be successful

FOR FUND DISTRIBUTORS AND PROFESSIONAL INVESTORS ONLY

- 1) Calculated at the net asset value, excl. front-end load, distributions reinvested. Calculation according to method as defined by BVI, the German Fund Companies Association. Any front-end loads reduce the capital employed and the performance.
- 2) SFDR: EU Sustainable Finance Disclosure Regulation. Information accurate at time of publishing.
- 3) The Sharpe ratio states the relationship between the return generated by the fund and the investment risk. The fund's excess return versus the risk-free market rate is compared to volatility. Negative values are not meaningful.
- 4) Volatility measures the fluctuation range of the fund's performance over a specified period of time.
- 5) This is for guidance only and not indicative of future allocation
- 6) Bond ratings stated above are assigned by S&P and are not indication of an issuer's credit worthiness. Ratings range from AAA (highest) to CCC (lowest). The credit quality of the investments in the portfolio does not apply to the stability or safety of the portfolio itself.
- 7) If the acquisition of Fund units is subject to a sales charge, up to 100% of such sales charge may be collected by the distributor; the exact amount shall be mentioned by the distributor as part of the investment advisory process. This also applies to any payment by the Management Company of an ongoing distribution fee from the all-in fee to the distributor. The all-in fee includes the expenses previously called management, administration and distribution fees.
- 8) TER generally: Total cost (except transaction costs) charged to the fund during the last financial year. TER for funds-of-funds: The costs incurred by the fund itself (except transaction costs). Since the fund held other investment units ("target funds") in the reporting period, further costs, charges and fees may have been incurred at the level of the target fund.
- 9) The yield to maturity of a bond indicates what capital growth p.a. is theoretically possible up to maturity, if bought at the current price. In addition to coupon income, any price gains/losses up to repayment of the bond are taken into account. The yield to maturity of a fund is the weighted average of the yield to maturity of all the bonds that are held. It is assumed that he bonds are held until maturity and interest income is reinvested on the same conditions. The yield to maturity is a portfolio characteristic; in particular, it does not reflect the actual fund income. The expenses charged to the fund are not taken into account. As a result, the yield to maturity is not suitable as an indicator of the future performance of a bond fund.

Disclaimer

Investing involves risk. The value of an investment and the income from it may fall as well as rise and investors might not get back the full amount invested. Investing in fixed income instruments may expose investors to various risks, including but not limited to creditworthiness, interest rate, liquidity and restricted flexibility risks. Changes to the economic environment and market conditions may affect these risks, resulting in an adverse effect to the value of the investment. During periods of rising nominal interest rates, the values of fixed income instruments (including positions with respect to short-term fixed income instruments) are generally expected to decline. Conversely, during periods of declining interest rates, the values of these instruments are generally expected to rise. Liquidity risk may possibly delay or prevent account withdrawals or redemptions. Allianz US High Yield is a sub-fund of Allianz Global Investors Fund SICAV, an open-ended investment company with variable share capital organised under the laws of Luxembourg. The value of the units/shares which belong to the Unit/Share Classes of the Sub-Fund that are not denominated in the base currency may be subject to an increased volatility. The volatility of other Unit/Share Classes may be different and possibly higher. Past performance does not predict future returns. If the currency in which the past performance is displayed differs from the currency of the country in which the investor resides, then the investor should be aware that due to the exchange rate fluctuations the performance shown may be higher or lower if converted into the investor's local currency. This is for information only and not to be construed as a solicitation or an invitation to make an offer, to conclude a contract, or to buy or sell any securities. The products or securities described herein may not be available for sale in all jurisdictions or to certain categories of investors. This is for distribution only as permitted by applicable law and in particular not available to residents and/or nationals of the USA. The investment opportunities described herein do not take into account the specific investment

objectives, financial situation, knowledge, experience or specific needs of any particular person and are not guaranteed. The Management Company may decide to terminate the arrangements made for the marketing of its collective investment undertakings in accordance with applicable de-notification regulation. The views and opinions expressed herein, which are subject to change without notice, are those of the issuer companies at the time of publication. The data used is derived from various sources, and assumed to be correct and reliable at the time of publication. The conditions of any underlying offer or contract that may have been, or will be, made or concluded, shall prevail. For a free copy of the sales prospectus, incorporation documents, daily fund prices, key investor information, latest annual and semi-annual financial reports, contact the management company Allianz Global Investors GmbH in the fund's country of domicile, Luxembourg, or the issuer at the address indicated below or regulatory.allianz Jinvestmentbank AG, Hietzinger Kai 101-105, A-1130 Vienna. Please read these documents, which are solely binding, carefully before investing. This is a marketing communication issued by Allianz Global Investors GmbH, www.allianzgi.com, an investment company with limited liability, incorporated in Germany, with its registered office at Bockenheimer Landstrase 42-44, 60323 Frankfurt/M, registered with the local court Frankfurt/M under HRB 9340, authorised by Bundesanstalt für Finanzdienstleistungsaufsicht (www.bafin.de). Allianz Global Investors GmbH has established branches in the United Kingdom, France, Italy, Spain, Luxembourg, Sweden, Belgium and the Netherlands. Contact details and information on the local regulation are available here (www.allianzgi.com/Info). The Summary of Investor Rights is available in English, French, German, Italian and Spanish at https://regulatory.allianzgi.com/enjinvestors-rights. The duplication, publication, or transmission of the contents, irrespective of the form, is not perm